


# Introduction

The additional information available from infrared sensors can aid in decision making when combined in visual information.

Despite the potential benefits of having multispectral information, recent research indicated limited capacity whether images were combined in a single image or presented side-by-side.<sup>5</sup>

We are interested in whether rapidly switching between sensor images can overcome the capacity limitations previously reported because:

- 1) None of the information available from an image is filter out before presentation.
- 2) The correspondence between spatial attributes is preserved.



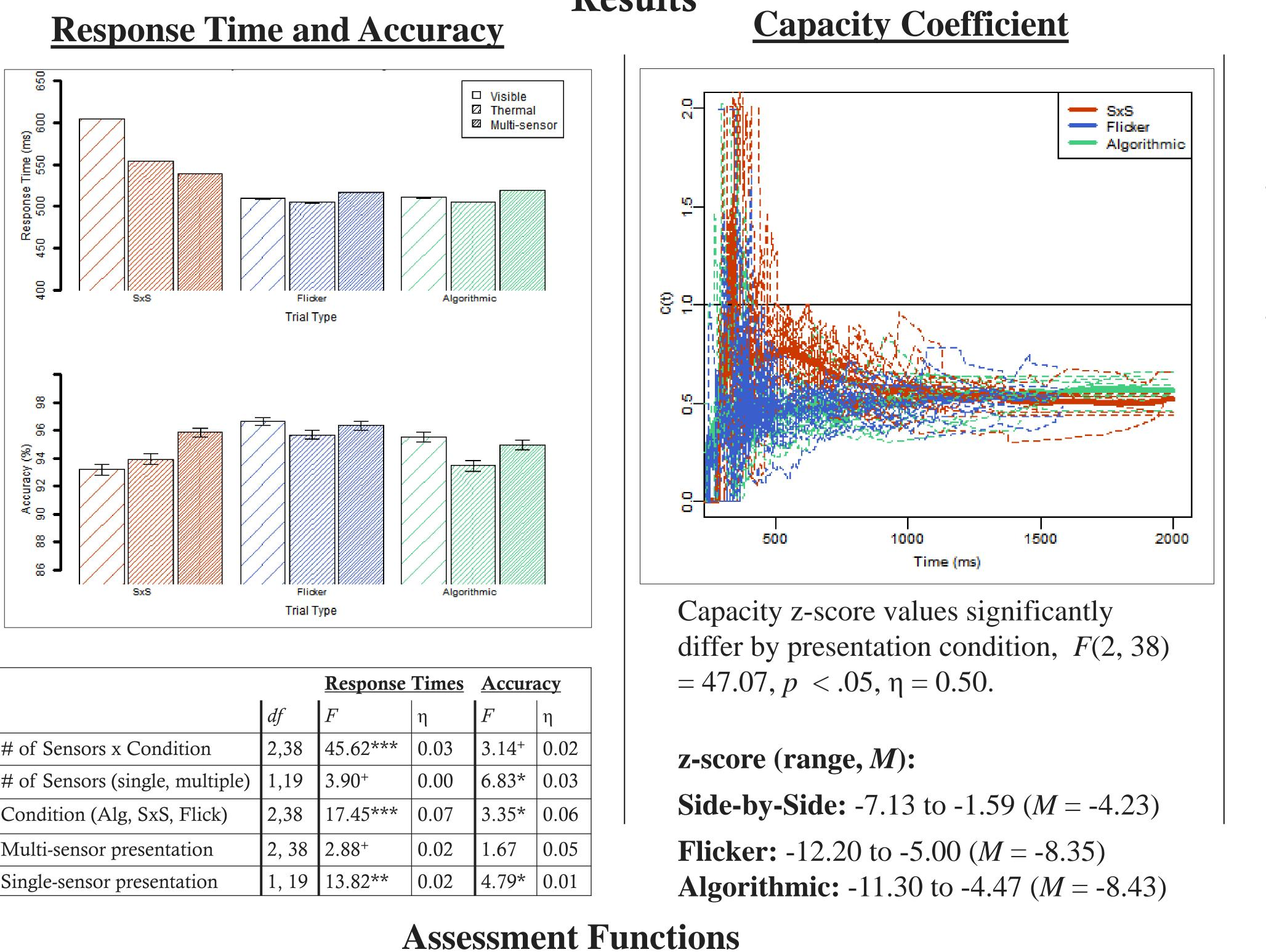
Fused Image Laplacian Pyramid Transform



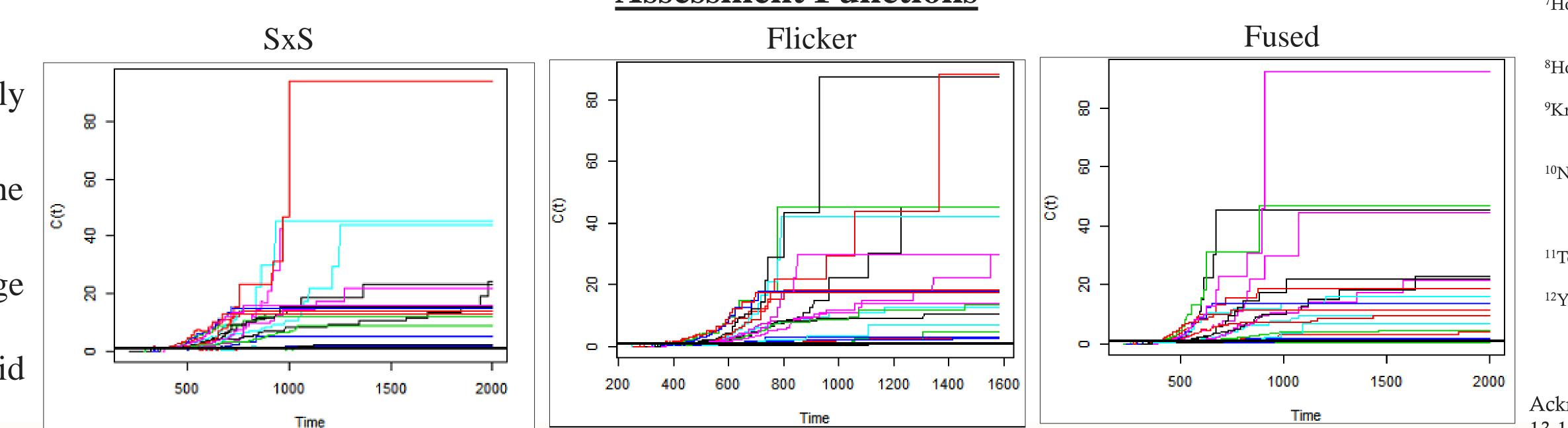
**Multi-sensor Presentation Conditions (450ms) :** 

- 1) Side-by-Side (SxS): Display the two images directly next to one another with no overlap.
- 2) Flicker (Flick): Flipping back and forth between the individual sensor images at a rate of 75ms per flip.
- 3) Algorithm (Alg): Display a single, composite image that combines relevant information from each individual sensor image using the Laplacian pyramid transform.

## **Experimental Design**



		<u>Response Times</u>		<u>Accuracy</u>	
	df	F	η	F	η
# of Sensors x Condition	2,38	45.62***	0.03	3.14+	0.0
# of Sensors (single, multiple)	1,19	3.90+	0.00	6.83*	0.0
Condition (Alg, SxS, Flick)	2,38	17.45***	0.07	3.35*	0.0
Multi-sensor presentation	2, 38	2.88+	0.02	1.67	0.0
Single-sensor presentation	1, 19	13.82**	0.02	4.79*	0.0





### Discussion

- 1) Multi-sensor presentation, at best, still shows less efficient processes than we would expect given the processing of each sensor alone.
  - Perhaps providing multiple sensors hinders situational awareness or requires more attentional resources.<sup>9,12</sup>
- The use of a single-sensor image that 2) provides adequate information to make a decision may be more beneficial than additional, redundant information.<sup>10</sup>

## Conclusions

- Response time and accuracy performance significantly varies based on the sensor and the multi-sensor presentation method.
- For these stimuli, all multi-sensor fusion methods result in limited workload capacity and capacity varies by condition.

## **Future Research**

General recognition theory (GRT<sup>3,11</sup>)

Response classification<sup>1,2,4</sup>

### References

- <sup>1</sup>Ahumada, A. J. (2002). Classification image weights and internal noise level estimation. Journal of Vision, 2, 121-131.
- <sup>2</sup>Ahumada, A. J., & Lovell, J. (1971). Stimulus features in signal detection. Journal of the Acoustic Society of America, 49, 1751-1756.
- <sup>3</sup>Ashby, F. G., & Townsend, J. T. (1986). Varieties of perceptual independence. Psychological Review, 93, 154-179.
- <sup>4</sup>Bittner, J. (2015). Areas of visual information utilized by humans in multispectral fused imagery using classification images. 56th Annual Meeting of the Psychonomics Society; Chicago, IL.
- <sup>5</sup>Fox, E. L., Houpt, J.W. (2016). The perceptual processing of fused multispectral imagery. Under review.
- <sup>6</sup>Godwin, H. J., Walenchok, S. C., Houpt, J. W., Hout, M. C., & Goldinger, S. D. (2015). Faster than the speed of rejection: Object identification processes during visual search for multiple targets. Journal of experimetnal psychology: Human perception and performance, 41(4), 1007-1020.
- <sup>7</sup>Houpt, J. W., Blaha, L. M., McIntire, J. P., Havig, P. R., Townsend, J. T. (2013). Systems Factorial Technology with R. Behavior Research Methods. Advance online publication. doi: 10.3758/s13428-013-0377-3
- <sup>8</sup>Houpt, J. W. & Townsend, J.T. (2012). Statistical measures for workload capacity analysis. Journal of Mathematical Psychology, 56, 341-355.
- <sup>9</sup>Krebs, W. K., & Sinai, M. J. (2002). Psychophysical assessments of image-sensor fused imagery. Human Factors: The Journal of the Human Factors and Ergonomics Society, 44, 257-271
- <sup>10</sup>Neriani, K. E., Pinkus, A. R., & Dommett, D. W. (2008). An investigation of image fusion algorithms using a visual performance-based image evaluation methodology. In (Vol. 6968). In SPIE Defense and Security Symposium. International Society for Optics and Photonics.
- <sup>11</sup>Townsend, J. T., & Ashby, F. G. (1983). The stochastic modeling of elementary psychological processes. Cambridge: Cambridge University Press.
- <sup>12</sup>Yeh, M., & Wickens, C. D. (2001). Attentional filtering in the design of electronic map displays: A comparison of color coding, intensity coding, and decluttering techniques. Human Factors: The Journal of the Human Factors and Ergonomics Society, 43, 543-562.

Acknowledgements: This work was supported by AFOSR Grant FA9550-13-1-0087 awarded to JWH